All Set, Indeed! N2pc Components Reveal Simultaneous Attentional Control Settings for Multiple Target Colors

Anna Grubert and Martin Eimer Birkbeck, University of London

To study whether top-down attentional control processes can be set simultaneously for different visual features, we employed a spatial cueing procedure to measure behavioral and electrophysiological markers of task-set contingent attentional capture during search for targets defined by 1 or 2 possible colors (one-color and two-color tasks). Search arrays were preceded by spatially nonpredictive color singleton cues. Behavioral spatial cueing effects indicative of attentional capture were elicited only by target-matching but not by distractor-color cues. However, when search displays contained 1 target-color and 1 distractor-color object among gray nontargets, N2pc components were triggered not only by target-color but also by distractor-color cues both in the one-color and two-color task, demonstrating that task-set nonmatching items attracted attention. When search displays contained 6 items in 6 different colors, so that participants had to adopt a fully feature-specific task set, the N2pc to distractor-color cues was eliminated in both tasks, indicating that nonmatching items were now successfully excluded from attentional processing. These results demonstrate that when observers adopt a feature-specific search mode, attentional task sets can be configured flexibly for multiple features within the same dimension, resulting in the rapid allocation of attention to task-set matching objects only.

Keywords: selective attention, top-down control, N2pc component, attentional capture, spatial cueing

Search for known visual target objects is controlled by representations of their featural properties, such as color, size, shape, or orientation. These representations have been described as attentional templates (e.g., Duncan & Humphreys, 1992), attentional control sets (e.g., Folk, Remington, & Johnston, 1992), or topdown task sets (e.g., Eimer & Kiss, 2008). Once a particular attentional control set is activated, stimuli with features that match this set will attract attention, while stimuli with nonmatching features do not. This has been demonstrated in behavioral spatial cueing experiments where search displays containing a target object among distractor stimuli were preceded by task-irrelevant spatially uninformative cue displays. Cue items that matched one of the target-defining features captured attention, as reflected by faster reaction times (RTs) to subsequent targets that appeared at the same location as the matching cue as compared with targets at other uncued locations (e.g., Folk et al., 1992). In contrast, cues that did not match the currently active task set did not attract attention, even when these cues were physically salient feature singletons (e.g., Eimer & Kiss, 2008; Folk & Remington, 1998).

Such task-set contingent attentional capture effects have been demonstrated for target-defining features from different dimen-

Correspondence concerning this article should be addressed to Martin Eimer, Department of Psychological Sciences, Birkbeck, University of London, Malet Street, London WC1E 7HX, United Kingdom. E-mail: m.eimer@bbk.ac.uk

sions such as color, size, motion, or object onsets or offsets, indicating that specific features from these dimensions can all be represented in a top-down task set. What is less clear, however, is whether such task sets can only represent one target feature at a time, or whether multiple target-defining features can be specified simultaneously. Studies that have investigated whether it is possible to activate an attentional control set for multiple colors have produced inconclusive results. Targets that are defined by a unique color are detected easily during visual search, whereas the detection of color conjunction targets (e.g., red/blue targets among blue/green and red/green distractors) is highly inefficient (Wolfe et al., 1990). Such observations have led to the suggestion that attentional target selection can be guided by only one feature from a particular dimension at a time (e.g., Wolfe, 2007). Along similar lines, Dombrowe, Donk, and Olivers (2011) found that sequential eye movements to two color-defined targets were slower and more error-prone when these targets differed in their color than when their color is identical, thereby demonstrating the difficulty of maintaining two color-specific attentional sets simultaneously (see also Menneer, Cave, & Donnelly, 2009; Stroud, Menneer, Cave, Donnelly, & Rayner, 2011, for similar observations of impaired performance during single-color relative to multiple-color search). However, others have disputed the claim that attentional control cannot be set for more than one feature simultaneously. For example, Moore and Weissman (2010) found that the detection of target letters in two possible colors in a rapid serial visual presentation (RSVP) stream was impaired when these targets were preceded by lateral distractors that matched either of the two target colors, but not by nonmatching color distractors. This observation indicates that both color-matching distractors were able to capture attention in a task-set dependent fashion, which suggests that more than one color-specific task set can be active at the same time (see

This article was published Online First March 7, 2016.

Anna Grubert and Martin Eimer, Department of Psychological Sciences, Birkbeck, University of London.

This research was supported by Grant ES/K006142/1 from the Economic and Social Research Council (ESRC), United Kingdom.

also Beck, Hollingworth, & Luck, 2012, for similar conclusions based on the comparison of eye tracking data during single-color vs. multiple-color search, and Adamo, Pun, Pratt, & Ferber, 2008, for evidence that task sets for different target color/location combinations can be activated in parallel).

Irons, Folk, and Remington (2012) have provided the strongest evidence to date in support of the view that attention can be set simultaneously for multiple target colors. In a series of spatial cueing experiments, participants searched for either of two colored targets (e.g., red or green items) in search arrays where a target was presented together with a task-irrelevant color distractor (e.g., a blue item). Search arrays were preceded by cue arrays that contained one colored item among three white items. The four items in the cue array appeared at the same locations as the target and distractors in the search arrays, but the location of the colored cue item did not predict target location in the subsequent search array. On different trials, the color cue either matched one of the two target colors (e.g., red or green) or the distractor color (e.g., blue). As in previous cueing studies (e.g., Folk et al., 1992), behavioral spatial cueing effects (i.e., faster RTs to targets at cued vs. uncued locations) were measured to test whether attention was captured by a particular color cue, thereby facilitating responses to subsequent targets at the same location. As all color cues appeared among three white items in the cue displays, they were perceptually salient feature singletons, and may thus have captured attention in a bottom-up involuntary fashion, regardless of whether they matched one of the target colors or the distractor color. If this was the case, behavioral spatial cueing effects indicative of attentional capture should have been triggered both by target-matching and by distractor-matching cues. However, this was not the pattern of results found by Irons et al. (2012). Faster RTs for targets at cued versus uncued locations were found only for trials where the cue matched one of the two target colors. Critically, no such spatial cueing effects were present on trials where the cue matched the distractor color. This suggests that in spite of their physical salience, distractor-matching cues did not attract attention. Irons et al. (2012) interpreted these results as evidence that observers can adopt a simultaneous task set for two different colors, while simultaneously excluding other colors from this attentional task set (see also Folk et al., 1992, for similar task-set contingent attentional capture effects in tasks where participants searched for one particular target color). Importantly, they also demonstrated that spatial cueing effects were present for target-matching color cues and absent for distractor-matching cues even when these cues were not linearly separable in color space (e.g., when participants searched for red or green targets and distractors were yelloworange; Irons et al., 2012, Exp. 3). This suggests that a colorspecific top-down attentional control set can include both red and green and exclude yellow-orange, even though yellow-orange occupies an intermediate position in color space between red and green.

The pattern of task-set contingent attentional capture effects observed by Irons et al. (2012) pose a strong challenge for the hypothesis that exactly one color-specific attentional control setting can be active at any time (e.g., Wolfe et al., 2007, 1990). However, the absence of behavioral spatial cueing effects for distractor-matching cues reported by Irons et al. (2012) does not necessarily imply that these cues were unable to attract attention. For example, attention could initially have been allocated both to

target-matching and distractor-matching cues, but might then be withdrawn from cues that do not match one of the two currently task-relevant colors (see Theeuwes, Atchley, & Kramer, 2000, for an analogous argument). If this was the case, the absence of cueing effects for distractor-matching cues would not reflect the absence of attentional capture by these cues, but instead the involvement of additional control processes at stages that follow the initial allocation of attention to both types of cues (e.g., Adamo, Pun, & Ferber, 2010). If multiple color-specific control settings operate through a relatively slow disengagement of attention from nontargetcolor objects, evidence for the existence of such settings should only be obtained in paradigms that provide sufficient time for such attentional de-allocation processes to take place. This is the case when cues or distractors precede response-relevant target objects (e.g., Irons Folk, & Remington, 2012; Moore & Weissman, 2010), and behavioral effects indicative of multiple-feature attentional control are indeed found under such conditions. In contrast, support for single-feature attentional control typically comes from single-frame visual search experiments without such temporal asynchronies (e.g., Dombrowe et al., 2011; Houtkamp & Roelfsema, 2009; Wolfe et al., 1990).

This possibility that during multiple-color search, distractorcolor cues remain able to attract attention can be tested with event-related brain potential (ERP) measures, which offer temporally precise markers of attentional selection processes. To assess the time course of attentional capture by target-matching and nonmatching color cues when a multiple-color task set is active, the N2pc component is a particularly useful tool, because this component is an established electrophysiological marker of the spatially selective attentional processing of candidate target objects in extrastriate visual areas. The N2pc is an enhanced negativity that is triggered at posterior scalp electrodes contralateral to targets that are presented among distractor objects in visual search arrays. This component typically emerges between 180 ms and 200 ms after stimulus onset of visual arrays that contain a candidate target item, and is assumed to reflect the attentional selection of task-set matching objects (Eimer, 1996; Luck & Hillyard, 1994; Mazza, Turatto, Umiltà, & Eimer, 2007; Woodman & Luck, 1999). Previous ERP studies of task-set contingent attentional capture have demonstrated that the N2pc can be used to measure currently active top-down attentional control settings. During search for a specific target feature, task-set matching color singleton cues (e.g., red singleton cues during search for red targets) triggered an N2pc, but nonmatching cues did not (e.g., red singleton cues during search for blue targets or small targets; e.g., Eimer & Kiss, 2008; Eimer, Kiss, Press, & Sauter, 2009; Leblanc, Prime, & Jolicoeur, 2008; Lien, Ruthruff, Goodin, & Remington, 2008). The presence of an N2pc to target-matching cues shows that these cues capture attention at a relatively early stage of visual-perceptual processing, while the absence of an N2pc to nonmatching cues indicates that their features fail to capture attention because they are not part of the currently active task set.

In a recent study (Grubert & Eimer, 2013) we employed the N2pc component to compare the efficiency of top-down attentional control during single-color versus multiple-color search. Observers had to select and identify color-defined target digits that were accompanied by a single gray nontarget object in the opposite visual field. RTs were about 30 ms slower in blocks in which the target was defined by one out of two possible colors (two-color

task) than in blocks where all targets were defined by the same color (one-color task), and this RT difference was matched by a corresponding onset delay of N2pc components to targets during two-color as compared with single-color search. On some trials, search arrays contained a gray nontarget and a distractor-color item, which had to be ignored. These distractor-color items triggered an N2pc indicative of attentional capture during two-color search, even though they were task-irrelevant. In contrast, no distractor-color N2pc was observed during single-color search. These observations suggest that attentional control processes responsible for the selection of targets and the rejection of nontarget objects operate more efficiently when observers can adopt a single-color task set than during multiple-color search. This does, however, not necessarily imply that only a single color-specific attentional task set can be active at any moment in time, and that attentional object selection cannot be controlled at all by multiplecolor task sets. In our previous study (Grubert & Eimer, 2013), the N2pc to distractor-color objects in the two-color task was smaller and emerged later than the N2pc to target-color items, demonstrating that attention was not completely color-unselective in this task.

Unambiguous electrophysiological evidence for the existence of multiple-color task sets comes from another recent N2pc study (Grubert & Eimer, 2015) where participants had to select two color-defined targets in two displays that were presented in rapid succession, with stimulus onset asynchronies (SOAs) of either 100 ms or 10 ms. In both displays, the target item was accompanied by a nontarget in a different task-irrelevant color on the opposite side. When the two targets were defined by the same constant color (one-color task), N2pc components to targets in the first and second display were equal in size and their onset latency difference closely matched the objective SOA between the two displays. This suggests that both targets were selected rapidly and in parallel, with each selection process following its own independent time course (see also Eimer & Grubert, 2014). Critically, a very similar pattern of N2pc results was observed in a two-color task where the two successive target objects always had different colors, which appeared unpredictably in the first or second display. Relative to the objective SOA time, separating the two displays, latency differences between first and second target N2pc components were only increased by about 15 ms-20 ms, demonstrating that attention could still be allocated very rapidly to both target colors. These observations appear inconsistent with the hypothesis that attentional selection processes in the two-color task were based on a slow serial switch between different color-specific task sets, and suggest instead that top-down task settings can represent multiple target colors simultaneously.

The goal of the current study was to use the N2pc component as a marker of attentional capture in spatial cueing tasks that closely matched the setup of Irons et al. (2012) to further investigate the question whether attentional selection processes can be controlled effectively by simultaneous top-down task sets for different colors. In Experiment 1, participants searched for either of two possible color-defined targets (e.g., red or green bars) that were presented among gray nontarget objects. As in the experiments by Irons et al. (2012), all search arrays also contained a task-irrelevant distractor-color item (e.g., a blue bar, see Figure 1). Search arrays were preceded by cue arrays that contained a color singleton item. This colored item could match one of the two target colors or the distractor color, and all three cue colors were equiprobable. Be-

cause the locations of the color cue and the subsequent target-color bar were uncorrelated, color cues were spatially uninformative with respect to target location. While the cue and target arrays in the Irons et al. (2012) experiment contained four items, these displays included six items in the present study (two items each on the left and right side, and two at the top and bottom positions). To maximize the number of trials available to compute N2pc components to lateralized color cues, these cues and the target-color and distractor-color objects in the subsequent search arrays always appeared at one of the four positions on the left and right, and never at the top or bottom positions. The SOA between cue and target arrays was slightly longer than in the Irons et al. (2012) experiments (200 ms as compared with 150 ms), to allow the measurement of cue-elicited N2pc components that are uncontaminated by any ERP activity triggered in response to the subsequent target array.

We expected to confirm the behavioral effects reported by Irons et al. (2012). Target-matching color cues should trigger spatial cueing effects indicative of task-set contingent attentional capture (i.e., faster RTs for targets at cued vs. uncued locations). In contrast, no such effect should be found for nonmatching color cues, in spite of the fact that these cues were also color singletons and therefore just as salient as target-matching cues. The absence of behavioral spatial cueing effects for distractor-matching cues was interpreted by Irons et al. (2012) as evidence that these cues did not attract attention because their color was not part of a currently active multiple-color task set. If this interpretation is correct, N2pc components should be exclusively triggered in response to target-matching cues, but should be entirely absent for nonmatching cues. In contrast, the presence of an N2pc in response to nonmatching cues would show that task-irrelevant colors cannot be completely prevented from attracting attention during multiplecolor search. To preview the main findings, Experiment 1 did indeed reveal the presence of a reliable N2pc component to distractor-color cues, in spite of the fact that the behavioral effects perfectly replicated the pattern reported by Irons et al. (2012). Experiment 2 was conducted to reconcile these apparently contradictory behavioral and N2pc results. To determine whether the presence of an N2pc to distractor-color cues in Experiment 1 reflects a fundamental impairment in the control of attentional object selection during multiple-color search, or is due to other aspects of the search task employed by Irons et al. (2012), Experiments 3 and 4 compared N2pc components with target-matching and nonmatching cues in one-color and two-color search tasks, where the visual properties of the search displays were varied between these two experiments.

Experiment 1

Method

Participants. Twelve paid observers participated in Experiment 1 (aged 24 to 40 years; mean age 31 years). Seven were female; one was left-handed. All participants reported normal or corrected-to-normal vision and color vision.

Stimuli and procedure. Stimuli were displayed on a 22-inch Samsung wide SyncMaster 2233 LCD monitor with a resolution of $1,280 \times 1,024$ pixels and a 100 Hz refresh rate. Participants were seated in a dimly illuminated cabin and viewed the screen at a

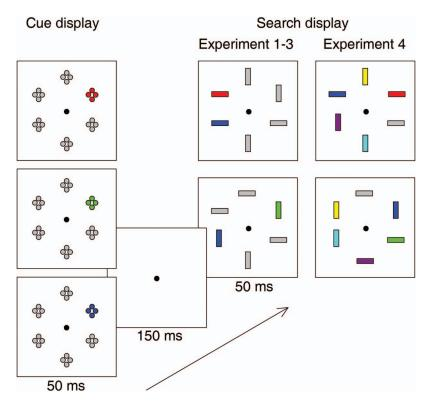


Figure 1. Schematic illustration of the cue and search displays used in the two-color tasks of Experiments 1 to 4. The background was originally black. Cue displays contained either a target-color (e.g., red or green) or a distractor-color item (e.g., blue) among five gray items. Search displays contained one bar in one of the two possible target colors (e.g., red or green), one distractor-color bar (e.g., blue), and four gray bars (Experiment 1 to 3). In Experiment 4, search displays contained six bars in six different colors, including the target and distractor colors. In the one-color tasks of Experiments 3 and 4, participants searched for a single constant target color, and there were only two possible cue displays (containing either a target-color or a distractor-color singleton). Cue and search arrays were both presented for 50 ms, and were separated by an interstimulus interval of 150 ms. In Experiment 2, a shorter interstimulus interval of 50 ms was used. See the online article for the color version of this figure.

distance of approximately 100 cm. Manual responses were registered on two purpose-built response keys. Stimulus presentation, timing, and response recording were controlled by a LG Pentium PC running under Windows XP, using the Cogent, 2000 toolbox (www.vislab.ucl.ac.uk/Cogent/) for MATLAB (Mathworks, Inc.).

Stimuli were presented against a black background. A gray fixation point $(0.2^{\circ} \times 0.2^{\circ})$ was continuously present throughout each block. On each trial, a cue display preceded a search display. Both displays were presented for 50 ms and were separated by a 150 ms blank interval (200 ms SOA). Cue displays consisted of six sets of four closely aligned dots (0.8° \times 0.8°). These items were presented at an eccentricity of 4° on a virtual circle at the 2, 4, 6, 8, 10, and 12 o'clock positions (see Figure 1). One of the cue items was colored (red, green, or blue; CIE color coordinates .628/.340, .268/.566, or .182/.181, respectively), the remaining five items were gray (.323/.355). The color cue appeared randomly at one of the four lateral positions, but never at the top or bottom positions. Search arrays contained six horizontally and vertically oriented bars $(0.5^{\circ} \times 1.2^{\circ})$ at the same six locations as the items in the cue arrays. The orientation of each bar was randomly and independently selected for each trial. Each search array contained one of

two possible target-color bars and one distractor-color bar among four gray bars. Target-color and distractor-color bars could only appear at one of the four lateral positions, so that the top and bottom positions in the search array were always occupied by gray nontargets. Participants were instructed to report the orientation of the target-color bar by pressing a corresponding response key (top key: vertical target; bottom key: horizontal target) with the left or right index finger. The hand-to-key mapping was reversed after four of the eight experimental blocks. For each participant, there were two equiprobable target colors (red/blue, red/green, green/ blue, counterbalanced across participants). The remaining color was designated as distractor color. All stimuli in the cue and search arrays were equiluminant (~8.8 cd/m²). The locations of the color cue and the target-color bar were selected independently on each trial, so that color cues were spatially uninformative with respect to the location of the subsequent target-color bar.

Participants completed eight blocks of 96 trials (divided in two subblocks containing 48 trials), resulting in 768 experimental trials in total. Each of the three cue colors was presented on 32 trials per block. Cues were followed by a target-color bar at the same location on eight trials and by a target-color bar at one of the three

uncued lateral locations on 24 trials. On trials with target-color cues, one of the two possible target colors was independently selected for the cue array and for the subsequent search array. Therefore, color singleton cues and target bars had the same color (color-match trials) or two different colors (color-nonmatch trials) on half of all target-color cue trials, respectively. Before the start of the experiment and after Block 4 when response hands were swapped, participants completed a practice block containing 48 trials.

EEG recording and data analysis. The continuous EEG was DC-recorded from 23 scalp electrodes, was sampled at a rate of 500 Hz, and digitally low-pass filtered at 40 Hz. Electrodes were mounted in an elastic cap at standard positions of the extended 10/20 system. All electrodes were online referenced to the left earlobe and re-referenced offline to the average of both earlobes. After EEG acquisition, no further filters were applied. Trials with artifacts (eye movements exceeding ± 30 µV in the HEOG channels; blinks exceeding ± 60 μV at Fpz; muscular movements exceeding \pm 80 μ V in all other channels) and with incorrect, anticipatory (faster than 200 ms), very slow (slower than 1,200 ms), or absent responses were excluded from EEG analyses. Artifact rejection led to the exclusion of 3.3% of all target color cue trials, and of 3.5% of all distractor color cue trials. For the remaining trials, EEG was segmented from 100 ms before to 500 ms after cue onset, and was averaged relative to a 100 ms baseline prior to cue onset, separately for all combinations of cue type (target-color, distractor-color cue) and visual field of cue (left, right). N2pc components were quantified on the basis of mean amplitudes obtained in the 200 ms-300 ms time window after cue onset at lateral posterior electrodes PO7 and PO8. N2pc onset latencies were determined with a jackknife-based procedure (Miller, Patterson, & Ulrich, 1998; Ulrich & Miller, 2001). This procedure estimates onset latencies on the basis of grand averages computed from subsamples of averaged ERP difference waveforms obtained by successively excluding one participant from the original sample. N2pc onset latencies were computed separately for target-color and distractor-color cue trials and were defined as the point in time where the difference waveform for each subsample exceeded an absolute threshold value of $-0.5 \mu V$. The statistical values of the t test comparing N2pc onset latencies were corrected according to the formula described by Miller, Patterson, and Ulrich (1998), as indicated with the label " t_c ." All t tests were two-tailed and Bonferroni corrected where necessary. Effect sizes are reported in terms of partial eta squared for F tests and t tests on jackknifed means (labeled η_{pc}^2) and Cohen's d (Cohen, 1988), with a confidence interval of 95%, for all other t tests.¹

Results

Behavioral results. The exclusion of trials with RTs below 200 ms or above 1,200 ms resulted in the removal of less than 0.5% of all trials. Figure 2 (top left panel) shows mean correct RTs to targets at cued versus uncued locations, separately for target-color cue and distractor-color cue trials. Target-color cue RTs are shown separately for trials where cue and target colors were identical (color-match trials), and trials where they were different (color-nonmatch trials). RT data were subjected to a repeated-measures ANOVA with the factors cue type (target-color vs. distractor-color cues) and spatial cueing (targets at cued vs. uncued

positions). In this analysis, color-match and nonmatch trials were collapsed. A main effect of spatial cueing, F(1, 11) = 22.2, p = .001, $\eta_p^2 = .67$, demonstrated that RTs were generally faster to targets at cued as compared with uncued positions. Critically, there was an interaction between cue type and spatial cueing, F(1, 11) = 38.5, p < .001, $\eta_p^2 = .78$, showing that spatial cueing effects indicative of attentional capture differed between target-color cue and distractor-color cue trials. Follow-up t tests confirmed that there was a reliable spatial cueing effect of 38 ms on target-color cue trials, t(11) = 7.4, p < .001, d = .53. In marked contrast, this effect was absent on distractor-color cue trials, t(11) < 1.

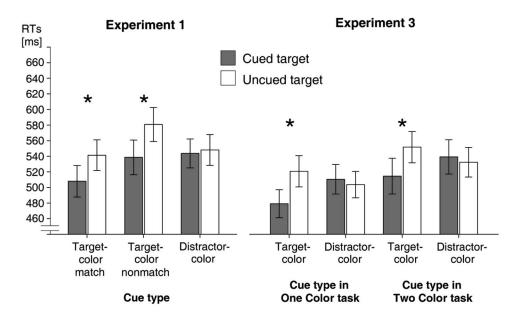
A second ANOVA was conducted for target-color cue trials only, and included the factors color congruency (color-match vs. nonmatch between singleton cue and target bar) and spatial cueing. There was a significant effect of color congruency, F(1, 11) = 21.1, p = .001, $\eta_p^2 = .66$, as target RTs were faster on color-match relative to nonmatch trials (525 ms vs. 560 ms; see Figure 2). The interaction between color congruency and spatial cueing was not reliable, F(1, 11) = 3.2, p = .103, indicating that spatial cueing effects indicative of attentional capture by target-color cues did not differ between color-match (33 ms) and nonmatch trials (42 ms).

Response errors were infrequent (3.3% of all trials). An ANOVA of error rates with the factors cue type (target-color vs. distractor-color cues) and spatial cueing revealed a significant interaction between these two factors, F(1, 11) = 4.9, p = .05, $\eta_p^2 = .31$. On target-color cue trials, errors were more frequent in response to uncued as compared to cued targets, 4.4% vs. 2.2%, t(11) = 2.5, p = .031, d = .89. On distractor-color cue trials, there was no difference in error rates between uncued and cued targets, 3.6% vs. 3.1%, t(11) < 1. Error rates on target-color cue trials were statistically the same on color-match (3.3%) and nonmatch trials (3.4%), and there was no interaction between color congruency and spatial cueing, both F(1, 11) < 1.3, p > .280, indicating that the increase of error rates to uncued versus cued targets did not differ between color-match (1.9%) and nonmatch trials (2.6%).

N2pc components. Figure 3 (top panel) shows grand-average event-related potentials (ERPs) elicited at electrode sites PO7 and PO8 contra- and ipsilateral to target-color and distractor-color cues. A large N2pc component was triggered in response to target-color cues. An N2pc also seems to be present for distractor-color cues, although it was attenuated and delayed relative to the target-color N2pc. This can be seen more clearly in the difference waveforms (Figure 3, bottom panel) obtained by subtracting ipsilateral from contralateral ERPs, separately for the two types of cues.

Statistical analyses confirmed these observations. A repeated-measures ANOVA was conducted on ERP mean amplitudes measured in the 200 ms–300 ms time interval after cue onset with the factors cue type (target-color vs. distractor-color cue) and laterality (electrode contralateral vs. ipsilateral to the color cue). A main

 $^{^{1}}$ As there is no standardized formula to correct individual group means and standard deviations of jackknifed samples in order to calculate effect size measures such as Cohen's d, jackknifed group means of N2pc latency values were fed into one-way ANOVAs where the error variance can be corrected according to the formula described by Ulrich and Miller (2001) in order to calculate corrected partial eta squared values. For all t tests on N2pc latency measures, effect sizes are reported as corrected partial eta squared (labelled η_{pc}^{2} ; see Grubert & Eimer, 2016, for identical procedures).



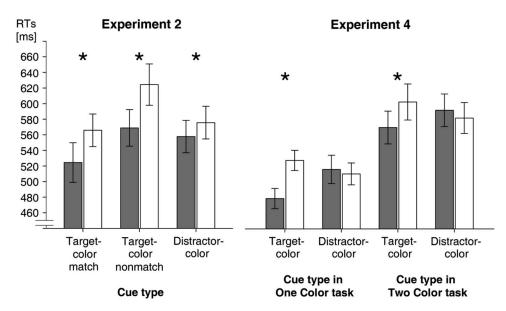


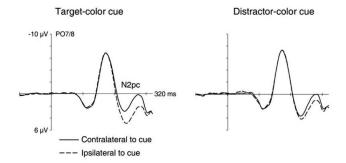
Figure 2. Mean correct response times (RTs, in milliseconds) to targets at cued and uncued locations in Experiments 1 to 4. For Experiments 1 and 2, results are shown separately for trials with target-color cues that matched or did not match the color of the subsequent target bar, and trials with distractor-color cues. For Experiments 3 and 4, results are shown for trials with target-color and distractor-color cues, separately for the one-color and two-color tasks. Error bars reflect mean standard errors. Asterisks reflect significant cueing effects (faster RTs at cued relative to uncued target positions).

effect of laterality, F(1, 11) = 29.4, p < .001, $\eta_p^2 = .73$, was accompanied by an interaction between cue type and laterality, F(1, 11) = 24.5, p < .001, $\eta_p^2 = .69$, confirming that the N2pc to target-color cues was reliably larger than the N2pc to distractor-color cues. However, and importantly, follow-up t test comparing ipsi- and contralateral activity, demonstrated that an N2pc component was triggered not just by target-color cues $(-1.8 \ \mu\text{V})$, t(11) = 5.8, p < .001, d = .38, but also by distractor-color cues $(-0.7 \ \mu\text{V})$, t(11) = 3.7, p = .003, d = .15. Onset latency analyses

confirmed that the N2pc to target-color cues emerged earlier (194 ms after cue array onset) than the N2pc to distractor-color cues, (232 ms), $t_c(11) = 5.1$, p < .001, $\eta_{pc}^2 = .70$.

Discussion

The behavioral results of Experiment 1 confirmed the findings reported by Irons et al. (2012). Spatial cueing effects indicative of attentional capture (i.e., faster RTs to targets at cued relative to



N2pc Difference Waveforms

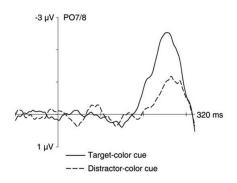


Figure 3. Grand-average event-related potentials (ERPs, in microvolt) measured in Experiment 1 at electrode sites PO7 and PO8 contra- and ipsilateral to the location of target-color and distractor-color cues (top panel). The bottom panel shows difference waveforms obtained by subtracting ipsilateral from contralateral ERPs, separately for target-color and distractor-color cues. Ticks on x-axes represent 100-ms intervals.

uncued locations) were triggered by target-color cues, but were completely absent for distractor-color cue trials. As in Irons et al. (2012), there was also an effect of color congruency on target-color cue trials, with faster RTs on color-match versus nonmatch trials. However, the fact that spatial cueing effects of the same size were elicited by target-color cues on color-match and nonmatch trials shows that the ability of these cues to attract attention did not differ between these two types of trials. It is therefore likely that the color congruency effect reflects processes that follow the attentional selection of task-set matching stimuli. Color cues might act as primes that facilitate the processing of color-matching target bars, and/or the selection of responses to these bars in a spatially nonselective fashion irrespective of whether targets appear at cued or uncued locations (see also Irons et al., 2012, for similar suggestions).

According to Irons et al. (2012), the presence of behavioral capture effects for target-color cues and the absence of such effects for distractor-color cues demonstrate that multiple-color search can be guided by simultaneous attentional control settings for different colors. These control settings successfully prevent attentional capture by nonmatching color cues, even though they are perceptually salient feature singletons. However, the N2pc results obtained in Experiment 1 show that these conclusions may need to be reconsidered. As expected, the two target-color cues triggered robust N2pc components, confirming that these cues did indeed capture attention. However, and critically, a reliable N2pc com-

ponent was also elicited in response to distractor-color cues (see Figure 3). This observation is obviously inconsistent with the assumption that multiple-color task sets guide the allocation of attention in a fully color-selective fashion in this task. In this case, color cues that do not match one of the target colors should be unable to attract attention and should therefore not trigger an N2pc component. The presence of an N2pc to distractor-color cues in Experiment 1 demonstrates that task-set contingent top-down attentional control was not perfect, because a distractor color was able to attract attention to some degree. The fact that the N2pc to distractor-color cues was attenuated and delayed relative to the N2pc observed in response to target-color cues (see Figure 3) suggests that while task-set contingent attentional selectivity was not fully color-selective, the attentional set for multiple colors still had some impact on the rapid allocation of attention, as reflected by the N2pc, with stronger capture by target-matching cues.

The observation that an N2pc component was triggered by distractor-color cues in Experiment 1 may indicate fundamental limitations in the ability of multiple-color attentional task sets to control the allocation of attention. However, another possibility is that some aspects of the specific task procedure developed by Irons et al. (2012) are responsible for the presence of residual attentional capture effects of distractor-color cues, as reflected by the presence of N2pc components by these cues. These alternative hypotheses will be tested in Experiments 3 and 4. Another issue that needs to be addressed first is the striking dissociation between behavioral and electrophysiological markers of attentional capture observed in Experiment 1. Whereas the behavioral cueing effects suggest effective task-set dependent attentional control during multiplecolor search, the N2pc results demonstrate less-than-optimal topdown control, with attention being captured by both task-set matching and nonmatching cues. Experiment 2 was conducted to reconcile these apparently contradictory findings.

Experiment 2

It is possible that the cue-induced N2pc components and the behavioral spatial cueing effects observed in Experiment 1 are generated at different stages of attentional processing. Attention may initially be attracted by both matching and nonmatching cues, but may then be rapidly withdrawn from items that do not match the currently active multiple-color task set. In Experiment 2, we investigated this two-stage hypothesis by reducing the temporal interval between cue and search arrays. With a shorter cue-target SOA, search arrays may already be processed during the time where attention has not yet been withdrawn from nonmatching cues. As a result, behavioral spatial cueing effects should no longer be restricted to target-color cues, but should also be found for distractor-color cues. An analogous logic was applied in a previous study by Theeuwes, Atchley, and Kramer (2000) who investigated how search for a shape-defined target was affected by the presence of a task-irrelevant color singleton object. When these two items appeared simultaneously in the same search display, target RTs were delayed relative to displays without a color singleton. When the color singleton appeared 150 ms prior to the target, no such interference effects were observed, suggesting that attention was rapidly de-allocated from the task-irrelevant singleton object.

The task procedures used in Experiment 2 were the same as in Experiment 1, except that the SOA between the cue and the search

arrays was reduced from 200 ms to 100 ms. As this SOA is too brief to record cue-triggered N2pc components independent of ERP activity elicited by subsequent search arrays, only behavioral performance was measured. By bringing cue and search arrays into closer temporal proximity, target processing may coincide with the phase where attention has not yet been deallocated from non-matching cues, and this should result in reliable spatial cueing effects on distractor-color cue trials.

Method

Participants. Twelve different participants were paid to participate in Experiment 2 (aged 24–39 years; mean age 29 years). Seven were female; two were left-handed. All participants reported normal or corrected-to-normal vision and color vision.

Stimuli and procedure. These were the same as in Experiment 1, except that the SOA between cue and target arrays was reduced from 200 ms to 100 ms, and that no EEG was recorded during task performance. Cue and search displays were presented for 50 ms each, and were now separated by a 50 ms blank interval.

Results

As in Experiment 1, trials with anticipatory or very slow RTs were excluded from analysis (less than 1% of all trials). Figure 2 (bottom left panel) shows mean correct RTs to targets at cued versus uncued locations, separately for color-matching and nonmatching target-color cue trials, and for trials with distractor-color cues. A repeated-measures ANOVA with the factors cue type (target-color cues, collapsed across color-matching and nonmatching trials, vs. distractor-color cues) and spatial cueing (targets at cued vs. uncued positions) obtained a main effect of spatial cueing, $F(1, 11) = 186.6, p < .001, \eta_p^2 = .94$, as RTs were generally faster to targets at cued as compared to uncued positions. As in Experiment 1, there was an interaction between cue type and spatial cueing, F(1, 11) = 21.6, p = .001, $\eta_p^2 = .66$, demonstrating that spatial cueing effects indicative of attentional capture were larger for target-color as compared with distractor-color cues (48 ms vs. 18 ms). However, and in contrast to Experiment 1, spatial cueing effects were now not only present on target-color cue trials, t(11) = 9.5, p < .001, d = .59, but were also significant on distractor-color cue trials, t(11) = 6.6. p < .001, d = .25.

In the ANOVA conducted for target-color cue trials only, which included the factors color congruency (match vs. nonmatch of cue and target colors) and spatial cueing, there was a main effect of color congruency, F(1, 11) = 42.3, p < .001, $\eta_p^2 = .79$, with faster RTs on color-match trials (545 ms) relative to nonmatch trials (597 ms; see Figure 2). As in Experiment 1, the interaction between color congruency and spatial cueing was not reliable, F(1, 11) =2.0, p = .189, suggesting that that spatial cueing effects did not differ between color-match and nonmatch trials (41 ms vs. 56 ms). Response errors occurred on 3.5% of all trials. There were no main effects of cue type (target-color cue: 3.5%, distractor-color cue: 3.6%) or spatial cueing, and no significant interactions between these two factors for error rates, all F(1, 11) < 3.9, p > .078. As for Experiment 1, error rates were the same on target-color match (3.0%) and nonmatch trials (3.9%), and there was no interaction between color congruency and spatial cueing, both F(1, 11) < 2.3, p > .164, reflecting similar effects of spatial cueing on error rates in color-match (1.5%) and nonmatch trials (1.8%).

Planned comparisons of RT spatial cueing effects obtained in Experiments 1 and 2 found no differences in the size of these effects for target-color cue trials (38 ms vs. 48 ms in Experiment 1 and 2, respectively; F(1, 22) = 2.1, p = .158. In contrast, the spatial cueing effect on distractor-color cue trials in Experiment 2 was significantly larger than the small RT difference between cued and uncued targets in Experiment 1, 18 ms vs. 4 ms; F(1, 22) = 5.2, p = .033, d = 0.94.

Discussion

When the SOA between cue and target arrays was reduced to 100 ms, distractor-color cues elicited reliable RT spatial cueing effects indicative of attentional capture. The fact that no such effects were observed in Experiment 1 with an SOA of 200 ms suggests that the temporal separation between cue and target arrays is critical for determining whether task-set nonmatching color cues produce behavioral attentional capture effects during multiplecolor search. This pattern of results is also consistent with previous findings by Theeuwes et al. (2000), who demonstrated that presenting a task-irrelevant color singleton 150 ms prior to a target is sufficient to eliminate the interference effects caused by this object. These findings support the hypothesis that the control of color-based attentional selectivity includes two temporally distinct stages, with rapid attentional capture by all color cues followed by a withdrawal of attention from cues that do not match the currently active task set. The observation that the spatial cueing effects triggered by distractor-color cues were substantially smaller than the effects observed for target-color cues is in line with the N2pc amplitude and latency differences between these two types of cues observed in Experiment 1. As in Experiment 1 and in the study by Irons et al. (2012), an effect of color congruency was found for target-color cues in Experiment 2, with faster RTs on trials where cue and target colors were identical relative to color-nonmatch trials. Again, cue-induced attentional capture was not modulated by color congruency, suggesting that this factor affects processing stages that follow the allocation of attention to target-color objects.

Experiment 2 has demonstrated that evidence for attentional capture by task-set nonmatching color cues during multiple-color search cannot only be obtained with electrophysiological measures, but can also be demonstrated behaviorally, provided that temporal parameters are set appropriately for such behavioral effects to emerge. It is therefore essential to determine whether these capture effects reflect a general limitation in the selectivity of attentional control during multiple-color search, or are instead linked to a more specific aspect of the color search task used by Irons et al. (2012) and in the present study.

Experiment 3

If the presence of attentional capture effects by distractor-color cues observed in Experiments 1 and 2 reflects a limitation in the selectivity of top-down control processes that is specific to multiple-color search tasks, no such effects should be observed when observers search for targets that are defined by a fixed single color. To test this prediction, Experiment 3 directly compared the pattern of N2pc components with target-color and distractor-color cues between a two-color search task that was identical to Experiment 1 and a new one-color search task where participant searched for

a single target color that remained constant throughout. As in Experiment 1, search displays contained one target-color object and one distractor-color object among four gray items, and the SOA between cue and target arrays was 200 ms. The results from the two-color task should confirm the observations from Experiment 1, with a significant albeit attenuated and delayed N2pc to distractor-color cues, but no behavioral spatial cueing effects for these cues. If attentional control was fully color-selective in the one-color task where it could be guided by a fixed task set for a single target color, no N2pc should be elicited by distractor-color cues in this task.

Method

Participants. Sixteen new participants were paid to participate in Experiment 3. Four of them were excluded due to exceedingly heavy eye activity during the experiment. The remaining 12 participants were aged 24 to 39 years (mean age 32 years). Six were female; three were left-handed. All participants reported normal or corrected-to-normal vision and color vision.

Stimuli and procedure. The two-color task was identical to Experiment 1. In the one-color task, search displays always contained the same color target, one distractor-color item, and four gray items. The cue displays either contained a cue item in the current target color or an item in the distractor color among five gray items. Red, green, and blue served as possible target and distractor colors in both tasks. In the two-color task, four participants searched for red or blue targets, another four for red or green targets, and the remaining four participants for green or blue targets. The remaining color was assigned as distractor color. In the one-color task, the distractor color was identical to the distractor color used in the two-color task for each participant. The target color was one of the two colors that served as target color in the two-color task. For each specific target color combination in the two-color task, either of these two colors was the target color for two participants.

The two tasks were each presented in successive blocks, and task order was counterbalanced across participants. The two-color task comprised six blocks of 96 trials (divided into two subblocks of 48 trials), resulting in a total of 578 experimental trials. In the one-color task, participants completed four blocks of 96 trials (divided into two 48 trial subblocks), resulting in 512 experimental trials. Each of the two cue colors (target and distractor color) was presented on 48 trials per block and was followed by a target at the same location as the cue on 12 trials and by an uncued target on 36 trials.

EEG recording and data analysis. These were identical to Experiment 1, except that task (one-color vs. two-color) was included as an additional factor. Onset latency analyses for N2pc components now also included an ANOVA with the factors task and cue type, and F values as well as the effect sizes, were corrected according to the formula by Ulrich and Miller (2001; labeled as F_c and η_{pc}^2 , respectively). Rejection rates of trials contaminated with artifacts in Experiment 3 were 2.4% on target color and 4.1% on distractor color cue trials in the one-color task and 3.4% on target color and 3.1% on distractor color cue trials in the two-color task.

Results

Behavioral results. Trials with fast (<200 ms) and slow (>1200 ms) responses were excluded from analysis (less than 0.5% of all trials). Figure 2 (top right panel) shows mean correct RTs to targets at cued versus uncued locations in the one-color and two-color tasks, separately for trials with target-color and distractorcolor cues. Because color congruency (match vs. nonmatch of target-color cue and target) did not affect spatial cueing effects in Experiments 1 and 2, and because this variable was not manipulated in the one-color task where target-color cues and targets always matched, this factor was not included in the analyses of behavioral data. RTs on target-color cue trials in the two-color task were averaged across color-match and nonmatch trials. A repeated-measures ANOVA with the factors cue type (target-color vs. distractor-color cues), spatial cueing (targets at cued vs. uncued positions), and task (one-color vs. two-color task) obtained a main effect of task, F(1, 11) = 12.5, p = .005, $\eta_p^2 = .53$, with faster RTs in the one-color as compared with the two-color task (504 ms vs. 535 ms). There was also a main effect of spatial cueing, F(1, 11) =34.2, p < .001, $\eta_p^2 = .76$, as RTs were generally faster to targets at cued versus uncued positions. An interaction between cue type and spatial cueing, F(1, 11) = 58.4, p < .001, $\eta_p^2 = .84$, again showed task-set contingent spatial cueing effects which were significant for target-color cues, 39 ms, t(11) = 8.7, p < .001, d =.57, but absent for distractor-color cue trials, -7 ms, t(11) = 1.9, p = .086). Critically, there was no three-way interaction between task, cue type, and spatial cueing, F(1, 11) < 1, demonstrating that these task-set contingent attentional capture effects were identical in the one-color and two-color tasks.

A similar pattern was observed for error rates. There was a main effect of spatial cueing, F(1, 11) = 6.5, p = .027, $\eta_p^2 = .37$, reflecting more errors for targets at uncued locations, that interacted with cue type, F(1, 11) = 7.8, p = .017, $\eta_p^2 = .42$. On target-color cue trials, errors were more frequent in response to uncued as compared with cued targets, 4.1% vs. 1.2%, t(11) = 3.0, p = .012, d = 1.28. On distractor-color cue trials, there was no difference between uncued and cued targets (2.3% vs. 2.5%), t(11) < 1. This task-set contingent modulation of spatial cueing effects on error rates did not differ between the one-color and two-color tasks, F(1, 11) = 1.1, p = .311.

N2pc components. Figure 4 (top and middle panel) shows grand-average event-related potentials (ERPs) elicited at electrode sites PO7 and PO8 contra- and ipsilateral to target-color and distractor-color cues, separately for the one-color and two-color tasks. In both tasks, large N2pc components were triggered to target-color cues. More importantly, smaller and delayed N2pc components to distractor-color cues appear to be present not only in the two-color task, but also in the one-color task. This can be seen more clearly in the contralateral-ipsilateral N2pc difference waveforms, which show a very similar pattern of N2pc components to target-color and distractor-color cues in both tasks. Critically, the N2pc to distractor-color cues appears to be virtually identical in the one-color and two-color tasks (Figure 4, bottom right panel).

Statistical analyses confirmed these observations. A repeated-measures ANOVA was conducted on ERP mean amplitudes measured at PO7/8 in the 200 ms-300 ms time interval after cue onset with the factors cue type (target-color vs. distractor-color cue), laterality (electrode contralateral vs. ipsilateral to the color cue),

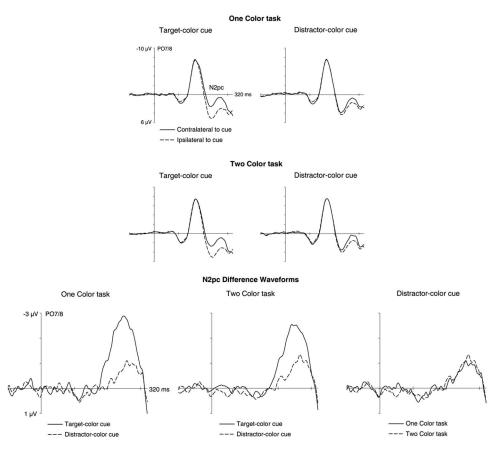


Figure 4. Grand-average ERPs measured in Experiment 3 at electrode sites PO7 and PO8 contra- and ipsilateral to the location of target-color and distractor-color cues. ERPs are shown separately for the one-color task (top panel) and the two-color task (middle panel). The bottom panel shows contralateral-ipsilateral N2pc difference waveforms for target-color and distractor-color cues in the one-color task (left) and the two-color task (middle), as well as a direct comparison of N2pc components to distractor-color cues between the one-color and two-color tasks (right). Ticks on x-axes represent 100-ms intervals.

and task (one-color vs. two-color task). A main effect of laterality, $F(1, 11) = 78.4, p < .001, \eta_p^2 = .88$, was accompanied by an interaction between cue type and laterality, F(1, 11) = 151.0, p <.001, $\eta_p^2 = .93$, confirming that the N2pc to target-color cues was reliably larger than the N2pc to distractor-color cues. There was no interaction between cue type, laterality, and task, F(1, 11) = 2.6, p = .134, demonstrating that this task-set contingent modulation of N2pc amplitudes was equivalent in both tasks. Follow-up t tests were conducted separately for all cue types. In the two-color task, reliable N2pc components were present not only for target-color cues $(-1.9 \mu V)$, t(11) = 9.6, p < .001, d = .62, but also for distractor-color cues ($-0.8 \mu V$), t(11) = 5.6, p < .001, d = .23, confirming the observations from Experiment 1. Critically, the same pattern was found for the one-color task, with significant N2pc components to target-color (-2.2 μ V), t(11) = 9.9, p <.001, d = .58, as well as distractor-color cues $(-0.7 \mu V)$, t(11) =4.4, p = .001, d = .17. A direct comparison of N2pc components to distractor-color cues between the one-color and two-color tasks confirmed the absence of any amplitude difference, t(11) < 1.

N2pc onset latencies were analyzed with a repeated-measures ANOVA with the factors task and cue type. There was a main

effect of cue type, $F_c(1,11) = 56.7$, p < .001, $\eta_{\rm pc}^2 = .84$, confirming that N2pc components emerged later to distractor-color cues as compared with target-color cues (231 ms vs. 185 ms). There was no interaction between task and cue type, $F_c(1,11) < 1$, confirming that this task-set dependent N2pc onset difference was equivalent for the one- and two-color tasks.

Discussion

The results from the two-color task of Experiment 3 confirmed the findings of Experiment 1. Behavioral spatial cueing effects indicative of attentional capture were only present for target-color cues but not for distractor-color cues. However, reliable N2pc components were triggered by target-color as well as by distractor-color cues. Even though N2pcs to distractor-color cues were smaller and delayed relative to N2pc components elicited by target-color cues, their presence demonstrates that task-set non-matching color cues attracted attention to some degree in the two-color task. If this was due to an impaired selectivity of attentional control processes during multiple-color search, no N2pc components should be triggered by distractor-color cues in

the one-color task, where target selection could be guided by a single attentional task set for one constant target color. In fact, the pattern of N2pc components to target-color and distractor-color cues was very similar in the one-color and two-color tasks. Distractor-color cues elicited virtually identical N2pcs in both tasks, which shows that these cues were able to attract attention regardless of whether participants searched for a single color or two possible target colors. These observations show that the presence of N2pc components to distractor-color cues in the two-color task should not be interpreted as evidence for an impairment of attentional selectivity that is specific to multiple-color search.

If this is the case, a different aspect of the experimental procedures used in Experiments 1 to 3 must be responsible for the residual ability of distractor-color cues to capture attention, regardless of whether a single color or two different colors are currently task-relevant. Previous research has shown that when search targets are feature singletons, participants may not activate an attentional task set for a particular feature value, but instead search for any feature discontinuity in a search display ("singleton search mode;" e.g., Bacon & Egeth, 1994; Folk & Anderson, 2010; Irons et al., 2012, Exp. 1; see also Eimer & Kiss, 2010, for corresponding N2pc evidence). During singleton search, color singleton cues will capture attention regardless of whether they match the currently relevant target color(s) or not. The search displays used in Experiments 1 to 3 of the current study included not only the target-color item but also another object in a different distractor color. The rationale for this was to ensure that the target was not the only colored item in a search display, so that participants would adopt a feature search mode and search for specific target features rather than for any color singleton, regardless of its value (see also Irons et al., 2012, for an analogous argument). However, the possibility remains that including an additional distractor color object among other uniform items may not have been sufficient to suppress a singleton search mode entirely, and that this may be responsible for the residual ability of distractor-color cues to attract attention. To test this hypothesis, Experiment 4 employed heterogeneous search displays that included six items in six different colors.

Experiment 4

If the presence of N2pc components to distractor-color cues in Experiments 1 and 3 was the result of participants' search being guided at least in part by a feature-unspecific singleton search mode, these cues should no longer elicit N2pc components under conditions where singleton search is no longer possible for the guidance of attention toward target objects. In Experiment 4, search displays contained six objects in six different colors, and participants searched for one or two possible target colors in the one-color and two-color tasks. Such heterogeneous search displays exclude the adoption of a singleton search mode, and participants should therefore employ a fully feature-specific task set for one or two target colors. Therefore, no N2pc should be triggered by distractor-color cues in the one-color task. In an earlier N2pc experiment (Eimer et al., 2009, Exp. 1) where target-color or nontarget-color cues preceded heterogeneous search displays and participants searched for targets defined by one particular color, N2pc components were indeed only elicited by target-color cues and not by singleton cues in a different nontarget color. If featurespecific attentional task settings remain effective even when they specify two different target colors, as proposed by Irons et al. (2012), distractor-color cues should also not be able to attract attention during multiple-color search with heterogeneous search displays. These cues should therefore no longer elicit an N2pc component in the two-color task of Experiment 4.

Method

Participants. Fourteen new observers participated in Experiment 4 and received monetary compensation. Two of them were excluded from the sample due to exceptionally heavy blinking during the experiment. The remaining 12 participants were aged 24 to 41 years (mean age 31 years). Five were female; two were left-handed. All participants reported normal or corrected-to-normal vision and color vision.

Stimuli and procedure. The one- and two-color tasks were identical to Experiment 3, except for the fact that three of the four gray items in each search display were replaced by three different colors. These colors were yellow (CIE color coordinates .422/ .468), magenta (.289/.168), and cyan (.212/.350). To achieve equiluminance ($\sim 10.2 \text{ cd/m}^2$) for this new set of six colors, the red, green, blue, and gray color coordinates slightly differed from the ones used in Experiments 1 to 3 (red: .627/.336; green: .263/.568; blue: .189/.193; and gray: .323/.252). As in the previous experiments, red, green, and blue served as target or distractor colors and this was balanced across participants. Search displays therefore always contained one search bar in the target color (one-color task) or in one of the two possible target colors (two-color task), one bar in the distractor color (which could also appear in the distractor cue display), and four bars in four different nontarget colors (yellow, magenta, cyan, and gray) that were assigned randomly and individually on each trial. As a result, each search display now contained six items in six different colors (see Figure 1). As in Experiment 1 to 3, cue displays contained a color singleton among five gray items, which either matched the target color(s) or the distractor color.

EEG recording and data analysis. These were identical to Experiment 3. 7.8% and 7.7% of all target-color and distractor-color cue trials were removed due to artifacts in the one-color task. In the Two-Color task, 2.7% and 11.9% of these trials were removed.

Results

Behavioral results. Fast (<200 ms) and slow (>1,200 ms) responses were excluded from analysis (less than 0.6% of all trials). Figure 2 (bottom right panel) shows mean correct RTs to targets at cued versus uncued locations in the one-color and two-color tasks, separately for trials with target-color and distractor-color cues. RTs on target-color cue trials in the two-color task were averaged across trials where cue and target colors matched or did not match. A repeated-measures ANOVA with the factors cue type (target-color vs. distractor-color cues), spatial cueing (targets at cued vs. uncued positions), and task (one-color vs. two-color task) obtained a main effect of task, F(1, 11) = 28.6, p < .001, $\eta_p^2 = .72$, with faster RTs in the one-color as compared with the two-color task (508 ms vs. 587 ms). A main effect of spatial cueing, F(1, 11) = 12.9, p = .004, $\eta_p^2 = .54$, reflected faster RTs to targets at cued

versus uncued positions. As before, an interaction between cue type and spatial cueing, F(1, 11) = 40.7, p < .001, $\eta_p^2 = .79$, was due to the task-set contingency of spatial cueing effects, which were present for target-color cues, 41 ms, t(11) = 9.2, p < .001, d = .74, but absent for distractor-color cue trials, -8 ms, t(11) = 1.1, p = .301. Critically, there was no three-way interaction between task, cue type, and spatial cueing, F(1, 11) = 2.1, p = .172, demonstrating that these task-set contingent attentional capture effects did not differ systematically between the one-color and two-color tasks.

For error rates, there was a main effect of task, F(1, 11) = 5.7, p = .036, $\eta_p^2 = .34$, with more errors in the two-color than in the one-color task (5.2% vs. 2.1%). The main effect of spatial cueing just failed to reach significance, F(1, 11) = 4.6, p = .056, but there was an interaction between spatial cueing and cue type, F(1, 11) = 8.0, p = .017, $\eta_p^2 = .42$. On target-color cue trials, errors were more frequent for uncued versus cued targets (5.1% vs. 2.4%), t(11) = 2.7, p = .020, d = .89. On distractor-color cue trials, there was no such difference (3.3% vs. 3.8%), t(11) = 1.2, p = .242. There was no interaction between task, spatial cueing, and cue type, F(1, 11) < 1.

N2pc components. Figure 5 (top and middle panel) shows grand-average ERPs elicited at PO7/8 contra- and ipsilateral to target-color and distractor-color cues, separately for the one-color and two-color tasks. In both tasks, N2pc components were clearly present in response to target-color cues. In contrast, these components appear to be absent in both tasks for distractor-color cues. The contralateral-ipsilateral N2pc difference waveforms shown in Figure 5 (bottom panel) confirm the presence of large N2pc components to target-color cues, and suggest that N2pcs to distractor-color cues were either very small or absent in both tasks.

A repeated-measures ANOVA conducted on ERP mean amplitudes measured at PO7/8 in the 200 ms-300 ms time interval after cue onset with the factors cue type (target-color vs. distractor-color cue), laterality (electrode contralateral vs. ipsilateral to the color cue), and task (one-color vs. two-color task) obtained a main effect of laterality, F(1, 11) = 33.0, p < .001, $\eta_p^2 = .75$, and an interaction between cue type and laterality, F(1, 11) = 24.8, p < .001, $\eta_p^2 =$.69, reflecting the larger N2pc to target-color versus distractorcolor cues. There was no interaction between cue type, laterality, and task, F(1, 11) = 1.8, p = .206, indicating that the differences between target- and distractor-color N2pcs were identical in the one-color and two-color tasks. Follow-up t tests were conducted separately for all cue types. In the one-color task, reliable N2pc components were present for target-color cues $(-1.7 \mu V)$, t(11) =5.8, p < .001, d = .31. In contrast, and importantly, no significant N2pc was elicited in response to distractor-color cues $(-0.1 \mu V)$, t(11) < 1. The same pattern was found for the two-color task, with a significant N2pc component to target-color cues $(-1.5 \mu V)$, t(11) = 5.4, p < .001, d = .27, and no reliable N2pc to distractorcolor cues $(-0.2 \mu V)$, t(11) = 1.4, p = .186.

Comparison of N2pc components to distractor-color cues between Experiments 3 and 4. The presence of significant N2pc components to distractor-color cues in Experiment 3 and the absence of these components in Experiment 4 suggest that the change of search display properties between these two experiments determined the presence versus absence of rapid attentional capture by distractor-color cues in the one-color and two-color tasks. To demonstrate this more directly, additional analyses of N2pc

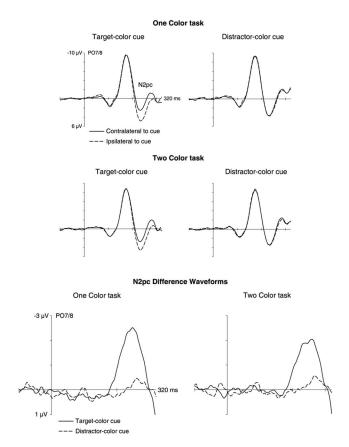


Figure 5. Grand-average ERPs, measured in Experiment 4 at electrode sites PO7 and PO8, contra- and ipsilateral to the location of target-color and distractor-color cues, in the one-color and two-color tasks (top and middle panel). The bottom panel shows contralateral-ipsilateral N2pc difference waveforms for target-color and distractor-color cues in the one-color and two-color tasks. Ticks on x-axes represent 100-ms intervals.

amplitudes to these cues were conducted across experiments, with the within-subject factors laterality and the between-subjects factor experiment (Experiment 3 vs. Experiment 4), separately for the one-color and two-color tasks. The interaction between laterality and experiment was significant both for the one-color task, F(1, 22) = 6.4, p = .019, $\eta_p^2 = .23$, and for the two-color task, F(1, 22) = 8.3, p = .009, $\eta_p^2 = .27$, demonstrating that in both tasks, distractor-color cue N2pcs differed reliably between the two experiments.

Discussion

The results of Experiment 4 were clear-cut. As before, behavioral spatial cueing effects indicative of attentional capture were

 $^{^2}$ The N2pc difference waveforms in Figure 5 (bottom panel) suggest that there could be a small delayed N2pc to distractor-color cues from approximately 240 ms after cue onset that may not be reliable when N2pc mean amplitudes are analyzed within a wider 200 ms–300 ms postcue time window. To assess this possibility, we analyzed ERP mean amplitudes elicited at PO7/8 on distractor-color cue trials for a more narrow time window (240 ms–290 ms). There were no significant N2pc components within this time window in either the one-color or the two-color task, both $t(11)=1.9,\,p>.092.$

elicited only by target color-cues and not by distractor-color cues, regardless of whether participants searched for a single color or two possible target colors. In marked contrast to Experiments 1 and 3, this behavioral evidence for task-set contingent attentional capture was now mirrored by a corresponding pattern of cueelicited N2pc components. Only target-color cues triggered reliable N2pc components, whereas distractor-color cues did not. The fact that this was the case not only in the one-color task but also in the two-color task provides strong support in favor of the claim by Irons et al. (2012) that attentional task sets can include multiple potential target colors simultaneously, and that these task sets are able to effectively control attentional selectivity during multiplecolor search. Direct comparisons of N2pc components to distractorcolor cues between experiments revealed reliable differences in the ability of these cues to attract attention between tasks where search displays contained two colored items among four gray distractors (Experiment 3) and tasks where these displays included six differently colored items (Experiment 4). This demonstrates that differences in the featural properties of visual search displays will have a strong effect on the search strategies that are employed by participants, and that this can determine whether or not formally task-irrelevant items can attract attention (see also Carmel & Lamy, 2015, for interactions between singleton-based and featurebased strategies during search for color-defined targets). To study whether attentional task sets for multiple target features can control attentional selectivity effectively, it is essential to prevent participants from adopting a feature-unspecific singleton search mode. The results of Experiments 3 and 4 have shown that simply adding one additional task-irrelevant feature in the same dimension to each six-item search display may not be sufficient to achieve this aim, and that fully heterogeneous search displays may be required to guarantee that observers will adopt a feature search mode (see also Lamy, Leber, & Egeth, 2004, and Eimer et al., 2009, for studies for task-set contingent attentional capture with heterogeneous search displays). It should be noted that the search displays used by Irons et al. (2012) only contained four objects (one target-color and one distractor-color item and two white items), which may have reduced the singleton status of the two colored items, and thus the likelihood of participants opting for a singleton search strategy.

General Discussion

The question whether top-down attentional control can be set simultaneously for different features remains controversial. Although there is some evidence that attentional task sets can represent only one feature in a given dimension at any one time (e.g., Dombrowe et al., 2011; Wolfe et al., 1990; see also Olivers, Peters, Houtkamp, & Roelfsema, 2011), other findings suggest that visual selection can be guided more flexibly by multiple features (e.g., Adamo et al., 2008; Irons et al., 2012; Moore & Weissman, 2010). The current study was motivated by a recent demonstration of behavioral task-set contingent attentional capture effects during multiple-color visual search (Irons et al., 2012). Color cues that preceded search displays elicited spatial cueing effects indicative of attentional capture only when they matched one of two possible target colors but not when their color was nonmatching, even when target and distractor colors were not linearly separable in color space. This suggests that multiple attentional control settings for

different colors can be active simultaneously, and that task-set nonmatching objects can be effectively excluded from attentional processing. However, it remains unclear whether these behavioral cueing effects were generated during the initial rapid allocation of attention to task-set matching objects or at a later stage of attentional processing. To address this question, we used procedures that were closely modeled on the study by Irons et al. (2012), but also measured the N2pc component as an online electrophysiological marker of attentional capture by task-set matching and non-matching color cues.

In Experiment 1, the pattern of behavioral attentional capture effects confirmed the findings of Irons et al. (2012), with robust spatial cueing effects for color singleton cues that matched one of the two target-defining colors, and no such effects for nonmatching color cues. In contrast, reliable N2pc components were triggered not just by target-color cues but also by distractor-color cues, demonstrating that these cues could not be completely excluded from attentional processing. This dissociation between electrophysiological and behavioral correlates of attentional capture suggests that these effects are generated at different stages. Attention may initially be captured by distractor-color cues but is then rapidly withdrawn from this location, resulting in the absence of spatial cueing effects in response to subsequent targets. Support for this two-stage account was provided in Experiment 2, which demonstrated reliable spatial cueing effects for distractor-color cues when the SOA between cue and target displays was reduced to 100 ms. Experiment 3 showed that rapid attentional capture by distractor-color cues, as reflected by reliable N2pc components to these cues, was not only elicited during search for two possible target colors (two-color task), but also in a one-color task where participants searched for a single constant target color. These observations suggest that the ability of distractor-color cues to attract attention does not reflect an impairment of attentional selectivity that is specific to multiple-color search, and may instead be a consequence of search being controlled at least in part by a feature-unspecific singleton search mode. This hypothesis was supported by the results of Experiment 4, where search displays contained six objects in six different colors, so that target detection had to be based on feature-specific attentional control settings for one or two target color(s). Under these conditions, only targetcolor cues triggered N2pc components, whereas no reliable N2pcs were observed in response to distractor-color cues. This was the case not only in the one-color task, but also in the two-color task, demonstrating that nonmatching colors can be selectively prevented from capturing attention during multiple-color search.

Overall, the results of the current study show that when the demands of a particular search task require observers to adopt a strictly feature-specific task set, attentional target selection can be controlled by task settings that specify more than a single feature within a given dimension. During multiple-color search, attention can be selectively allocated to objects that match one of the currently task-relevant colors, while objects with other nonmatching colors can be ignored. The current N2pc results confirm and extend earlier behavioral evidence suggesting that attentional task sets can be set for multiple features simultaneously (e.g., Beck et al., 2012; Irons et al., 2012; Moore & Weissman, 2010). They are also in line with the results of a recent N2pc study from our lab (Grubert & Eimer, 2015) which showed that attention can be

allocated rapidly and in parallel to two target objects even when these objects are defined by two different colors.

On the other hand, there is substantial behavioral evidence that attentional task sets for multiple features from the same dimension operate less efficiently than single-feature task sets (e.g., Dombrowe et al., 2011; Menneer et al., 2009; Stroud et al., 2011; Wolfe et al., 1990). Based on such observations, the guided search model assumes that the allocation of attention during visual search can be controlled by only a single feature from a particular dimension at any one time (Wolfe, 2007). The pattern of N2pc results observed in this study in response to target-color cues are not in line with this proposal. If attentional guidance was always based on a top-down task set for a single target color, N2pc components to target-color cues should have been substantially smaller in the two-color tasks as compared with the one-color tasks of Experiments 3 and 4, as only 50% of these cues would match the currently active color task set in the two-color task. In fact, as can be seen in Figures 4 and 5, the target-color cue N2pc components in the one- and two-color tasks were very similar in size in both experiments, and comparisons of N2pc mean amplitudes confirmed that there were no significant differences, both t(11) < 1.6, p > .152. This suggests that the rapid allocation of focal attention to task-set matching objects, as reflected by the N2pc component to target-color cues, is not impaired when task sets specify multiple instead of only a single feature from a given dimension. This conclusion is also supported by the fact the behavioral spatial cueing effects on trials with target-color cues did not differ in size between the one- and two-color tasks in Experiments 3 and 4.

The pattern of behavioral spatial cueing effects and N2pc components observed in the two-color tasks of the present study is remarkably similar to the results described in the spatial cueing literature for tasks where participants searched for a single targetdefining feature (e.g., color, onset, apparent motion). Such studies have consistently shown that attentional capture by salient visual objects (singleton cues) is contingent on whether such objects match predefined target properties as represented in a current task set. Faster RTs to targets at cued relative to uncued locations and solid N2pc components were found in response to task-set matching cues, but not for cues that did not match the target dimension during singleton search (Eimer & Kiss, 2008; Eimer & Kiss, 2010; Folk & Remington, 1998; Folk et al., 1992; Folk, Remington, & Wright, 1994) or the target feature during feature search (Eimer et al., 2009; Lamy & Egeth, 2003; Lamy, Leber, & Egeth, 2004; Lien et al., 2008). The present study has shown that these behavioral and electrophysiological markers of task-set contingent attentional capture are virtually identical when task sets contain one or two possible target colors, which strongly suggests that attentional guidance processes can operate equally efficiently during singlefeature and multiple-feature search.

It is important to note that in the present experiments and in all previous studies that employed spatial cueing procedures to demonstrate the task-set contingent nature of attentional capture, including investigations of attentional task sets during single-color or multiple-color search (Irons et al., 2012), target-defining features remained constant within experimental blocks. This may have consequences for the way in which information about these features was represented during task performance. Recent behavioral and ERP studies have suggested that when participants search for the same target object across a number of trials, representations

of target-defining features are no longer held in working memory, but are transferred to long-term memory (e.g., Carlisle, Arita, Pardo, & Woodman, 2011; Gunseli, Olivers, & Meeter, 2015). The question whether attentional task settings for multiple colors are represented in working memory or long-term memory is important from a theoretical perspective, as working memory capacity can typically hold up to three or four items (e.g., Vogel, Woodman, & Luck, 2001). Top-down attentional templates that are activated during visual search are assumed to be held in visual working memory, and the capacity of such templates may even be more limited than the overall capacity of working memory (e.g., Olivers et al., 2011). In fact, the most severe limitations in the capacity of top-down attentional task sets during visual search have been demonstrated in studies where observers have to activate new search templates on every trial, which implies that these templates are held in working memory. For example, Houtkamp and Roelfsema (2009) demonstrated massive impairments of target detection performance in rapid serial visual presentation (RSVP) tasks when observers search for two possible objects relative to single-object search. Modeling of these results suggested that exactly one attentional template can be active at a time (see Olivers et al., 2011, for further discussion). Such severe limitations in the capacity of top-down task settings may be specific to situations where these settings are held in working memory. When target-defining attributes remain constant, as in the present study, they could in principle be represented in long-term memory, where no such capacity limitations apply. If this is correct, the finding that topdown task settings can specify multiple constant target colors simultaneously is not necessarily at odds with the suggestion that only a single search template can be maintained in working memory at any given time. To investigate this possibility, future spatial cueing studies of task-set contingent attentional capture could employ varied mapping designs where target-defining colors change across successive trials. Under such conditions, search templates for single or multiple target colors have to be activated anew for each individual trial, and will therefore be represented in visual working memory. If working memory can hold only one color template at a time, attentional selectivity should be strongly impaired in such varied-mapping tasks when targets can have different colors. As a result, behavioral and electrophysiological markers of task-set contingent attentional capture should reveal qualitative differences between single-feature and multiple-feature search.

The observation that distractor-color cues remained able to capture attention during both single-color and two-color search in Experiment 3 where target displays contained two colored items among four gray objects, but not in Experiment 4 where these displays included six items in six different colors underlines the important impact that differences in the visual attributes of search displays may have on attentional selection strategies adopted by observers. Attentional capture by items in a task-irrelevant color implies that this color was represented in a currently active task set, which would be the case if attention was at least partially guided by a feature-unselective color singleton search mode (see above). Alternatively, it is possible that participants chose to attend not only to target colors, but also to the distractor color when all search displays included an item in the same task-irrelevant color together with the target and four gray items. For example, briefly attending to the known distractor color might have aided the subsequent selection of the other colored object in the display. Such a strategy would result in attentional capture by distractor-color cues, because these cues always matched the constant distractor color in the search displays (as in the original study by Irons et al., 2012). If this was the case, nontarget-color singleton cues should no longer capture attention, as reflected by reliable N2pc components, when their color differs from that of the subsequent distractor item. This possibility could be assessed in future N2pc studies of multiple-color search.

In summary, the current study has provided new electrophysiological support for the hypothesis that attentional control processes can be set flexibly and selectively for a set of specific features within a given dimension. The allocation of attention can be guided effectively by attentional task settings for multiple target colors, resulting in the spatial selection of objects that match the currently active task set and the exclusion of nonmatching objects from attentional processing.

References

- Adamo, M., Pun, C., & Ferber, S. (2010). Multiple attentional control settings influence late attentional selection but do not provide an early attentional filter. *Cognitive Neuroscience*, 1, 102–110. http://dx.doi.org/ 10.1080/17588921003646149
- Adamo, M., Pun, C., Pratt, J., & Ferber, S. (2008). Your divided attention, please! The maintenance of multiple attentional control sets over distinct regions in space. *Cognition*, 107, 295–303. http://dx.doi.org/10.1016/j .cognition.2007.07.003
- Bacon, W. F., & Egeth, H. E. (1994). Overriding stimulus-driven attentional capture. *Perception & Psychophysics*, 55, 485–496. http://dx.doi.org/10.3758/BF03205306
- Beck, V. M., Hollingworth, A., & Luck, S. J. (2012). Simultaneous control of attention by multiple working memory representations. *Psychological Science*, 23, 887–898. http://dx.doi.org/10.1177/0956797612439068
- Carlisle, N. B., Arita, J. T., Pardo, D., & Woodman, G. F. (2011). Attentional templates in visual working memory. *The Journal of Neuroscience*, 31, 9315–9322. http://dx.doi.org/10.1523/JNEUROSCI.1097-11.2011
- Carmel, T., & Lamy, D. (2015). Towards a resolution of the attentional-capture debate. *Journal of Experimental Psychology: Human Perception and Performance*, 41, 1772–1782. http://dx.doi.org/10.1037/xhp0000118
- Cohen, J. (1988). Statistical power analysis for the behavioral sciences (2nd ed.). Hillsdale, NJ: Lawrence Erlbaum Associates.
- Dombrowe, I., Donk, M., & Olivers, C. N. L. (2011). The costs of switching attentional sets. *Attention, Perception, & Psychophysics*, 73, 2481–2488. http://dx.doi.org/10.3758/s13414-011-0198-3
- Duncan, J., & Humphreys, G. (1992). Beyond the search surface: Visual search and attentional engagement. *Journal of Experimental Psychol*ogy: Human Perception and Performance, 18, 578–588. http://dx.doi .org/10.1037/0096-1523.18.2.578
- Eimer, M. (1996). The N2pc component as an indicator of attentional selectivity. *Electroencephalography and Clinical Neurophysiology*, 99, 225–234. http://dx.doi.org/10.1016/0013-4694(96)95711-9
- Eimer, M., & Grubert, A. (2014). Spatial attention can be allocated rapidly and in parallel to new visual objects. *Current Biology*, 24, 193–198.
- Eimer, M., & Kiss, M. (2008). Involuntary attentional capture is determined by task set: Evidence from event-related brain potentials. *Journal of Cognitive Neuroscience*, 20, 1423–1433. http://dx.doi.org/10.1162/jocn.2008.20099
- Eimer, M., & Kiss, M. (2010). Top-down search strategies determine attentional capture in visual search: Behavioral and electrophysiological

- evidence. Attention, Perception, & Psychophysics, 72, 951–962. http://dx.doi.org/10.3758/APP.72.4.951
- Eimer, M., Kiss, M., Press, C., & Sauter, D. (2009). The roles of feature-specific task set and bottom-up salience in attentional capture: An ERP study. *Journal of Experimental Psychology: Human Perception and Performance*, 35, 1316–1328. http://dx.doi.org/10.1037/a0015872
- Folk, C. L., & Anderson, B. A. (2010). Target-uncertainty effects in attentional capture: Color-singleton set or multiple attentional control settings? *Psychonomic Bulletin & Review*, 17, 421–426. http://dx.doi .org/10.3758/PBR.17.3.421
- Folk, C. L., & Remington, R. (1998). Selectivity in distraction by irrelevant featural singletons: Evidence for two forms of attentional capture. *Journal of Experimental Psychology: Human Perception and Performance*, 24, 847–858. http://dx.doi.org/10.1037/0096-1523.24.3.847
- Folk, C. L., Remington, R. W., & Johnston, J. C. (1992). Involuntary covert orienting is contingent on attentional control settings. *Journal of Experimental Psychology: Human Perception and Performance*, 18, 1030–1044. http://dx.doi.org/10.1037/0096-1523.18.4.1030
- Folk, C. L., Remington, R. W., & Wright, J. H. (1994). The structure of attentional control: Contingent attentional capture by apparent motion, abrupt onset, and color. *Journal of Experimental Psychology: Human Perception and Performance*, 20, 317–329. http://dx.doi.org/10.1037/ 0096-1523.20.2.317
- Grubert, A., & Eimer, M. (2013). Qualitative differences in the guidance of attention during single-color and multiple-color visual search: Behavioral and electrophysiological evidence. *Journal of Experimental Psychology: Human Perception and Performance*, 39, 1433–1442. http:// dx.doi.org/10.1037/a0031046
- Grubert, A., & Eimer, M. (2015). Rapid parallel attentional target selection in single-color and multiple-color visual search. *Journal of Experimental Psychology: Human Perception and Performance*, 41, 86–101. http://dx.doi.org/10.1037/xhp0000019
- Grubert, A., & Eimer, M. (2016). The speed of serial attention shifts in visual search: Evidence from the N2pc component. *Journal of Cognitive Neuroscience*, 28, 319–332. http://dx.doi.org/10.1162/jocn_a_00898
- Gunseli, E., Olivers, C. N., & Meeter, M. (2015). Task-irrelevant memories rapidly gain attentional control with learning. *Journal of Experimental Psychology: Human Perception and Performance*. Advance online publication. http://dx.doi.org/10.1037/xhp0000134
- Houtkamp, R., & Roelfsema, P. R. (2009). Matching of visual input to only one item at any one time. *Psychological Research*, 73, 317–326. http:// dx.doi.org/10.1007/s00426-008-0157-3
- Irons, J. L., Folk, C. L., & Remington, R. W. (2012). All set! Evidence of simultaneous attentional control settings for multiple target colors. *Jour*nal of Experimental Psychology: Human Perception and Performance, 38, 758–775. http://dx.doi.org/10.1037/a0026578
- Lamy, D., & Egeth, H. E. (2003). Attentional capture in singleton-detection and feature-search modes. *Journal of Experimental Psychology: Human Perception and Performance*, 29, 1003–1020. http://dx.doi.org/10.1037/ 0096-1523.29.5.1003
- Lamy, D., Leber, A., & Egeth, H. E. (2004). Effects of task relevance and stimulus-driven salience in feature-search mode. *Journal of Experimental Psychology: Human Perception and Performance*, 30, 1019–1031. http://dx.doi.org/10.1037/0096-1523.30.6.1019
- Leblanc, E., Prime, D. J., & Jolicoeur, P. (2008). Tracking the location of visuospatial attention in a contingent capture paradigm. *Journal of Cognitive Neuroscience*, 20, 657–671. http://dx.doi.org/10.1162/jocn.2008.20051
- Lien, M.-C., Ruthruff, E., Goodin, Z., & Remington, R. W. (2008). Contingent attentional capture by top-down control settings: Converging evidence from event-related potentials. *Journal of Experimental Psychology: Human Perception and Performance*, 34, 509–530. http://dx .doi.org/10.1037/0096-1523.34.3.509

- Luck, S. J., & Hillyard, S. A. (1994). Spatial filtering during visual search: Evidence from human electrophysiology. *Journal of Experimental Psychology: Human Perception and Performance*, 20, 1000–1014. http://dx.doi.org/10.1037/0096-1523.20.5.1000
- Mazza, V., Turatto, M., Umiltà, C., & Eimer, M. (2007). Attentional selection and identification of visual objects are reflected by distinct electrophysiological responses. *Experimental Brain Research*, 181, 531– 536. http://dx.doi.org/10.1007/s00221-007-1002-4
- Menneer, T., Cave, K. R., & Donnelly, N. (2009). The cost of search for multiple targets: Effects of practice and target similarity. *Journal of Experimental Psychology: Applied*, 15, 125–139. http://dx.doi.org/10 .1037/a0015331
- Miller, J., Patterson, T., & Ulrich, R. (1998). Jackknife-based method for measuring LRP onset latency differences. *Psychophysiology*, 35, 99– 115. http://dx.doi.org/10.1111/1469-8986.3510099
- Moore, K. S., & Weissman, D. H. (2010). Involuntary transfer of a top-down attentional set into the focus of attention: Evidence from a contingent attentional capture paradigm. *Attention, Perception, & Psychophysics*, 72, 1495–1509. http://dx.doi.org/10.3758/APP.72.6.1495
- Olivers, C. N. L., Peters, J., Houtkamp, R., & Roelfsema, P. R. (2011). Different states in visual working memory: When it guides attention and when it does not. *Trends in Cognitive Sciences*, 15, 327–334.
- Stroud, M. J., Menneer, T., Cave, K. R., Donnelly, N., & Rayner, K. (2011). Search for multiple targets of different colours: Misguided eye movements reveal a reduction of colour selectivity. *Applied Cognitive Psychology*, 25, 971–982. http://dx.doi.org/10.1002/acp.1790

- Theeuwes, J., Atchley, P., & Kramer, A. F. (2000). On the time course of top-down and bottom-up control of visual attention. In S. Monsell & J. Driver (Eds.), *Attention and performance XVIII* (pp. 105–124). Cambridge, MA: MIT Press.
- Ulrich, R., & Miller, J. (2001). Using the jackknife-based scoring method for measuring LRP onset effects in factorial designs. *Psychophysiology*, 38, 816–827. http://dx.doi.org/10.1111/1469-8986.3850816
- Vogel, E. K., Woodman, G. F., & Luck, S. J. (2001). Storage of features, conjunctions and objects in visual working memory. *Journal of Experimental Psychology: Human Perception and Performance*, 27, 92–114. http://dx.doi.org/10.1037/0096-1523.27.1.92
- Wolfe, J. M. (2007). Guided search 4.0: Current progress with a model of visual search. In W. Gray (Ed.), *Integrated models of cognitive systems* (pp. 99–119). New York, NY: Oxford.
- Wolfe, J. M., Yu, K. P., Stewart, M. I., Shorter, A. D., Friedman-Hill, S. R., & Cave, K. R. (1990). Limitations on the parallel guidance of visual search: Color x color and orientation x orientation conjunctions. *Journal of Experimental Psychology: Human Perception and Performance*, 16, 879–892. http://dx.doi.org/10.1037/0096-1523.16.4.879
- Woodman, G. F., & Luck, S. J. (1999). Electrophysiological measurement of rapid shifts of attention during visual search. *Nature*, 400, 867–869. http://dx.doi.org/10.1038/23698

Received October 12, 2015
Revision received January 27, 2016
Accepted January 28, 2016 ■